

Corporate Presentation 1Q16 **Results**

PT Telkom Indonesia (Persero) Tbk

May 2016



Disclaimer



This document may contain forward-looking statements within the meaning of safeharbor. Actual results could differ materially from projections, estimations or expectations. These may involve risks and uncertainties, and may cause actual results and development to differ substantially from those expressed or implied in the statements. The company does not guarantee that any action, which may have been taken in reliance of this document will bring specific results as expected.





TELKOM in Brief

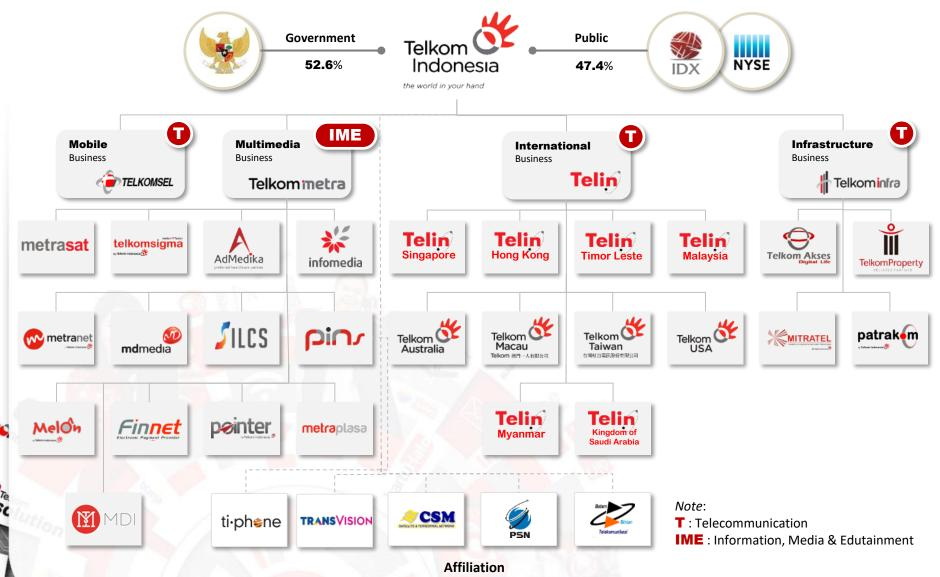
1Q16 Operational & Financial Results

Company Guidance 2016



Telkom and Subsidiaries

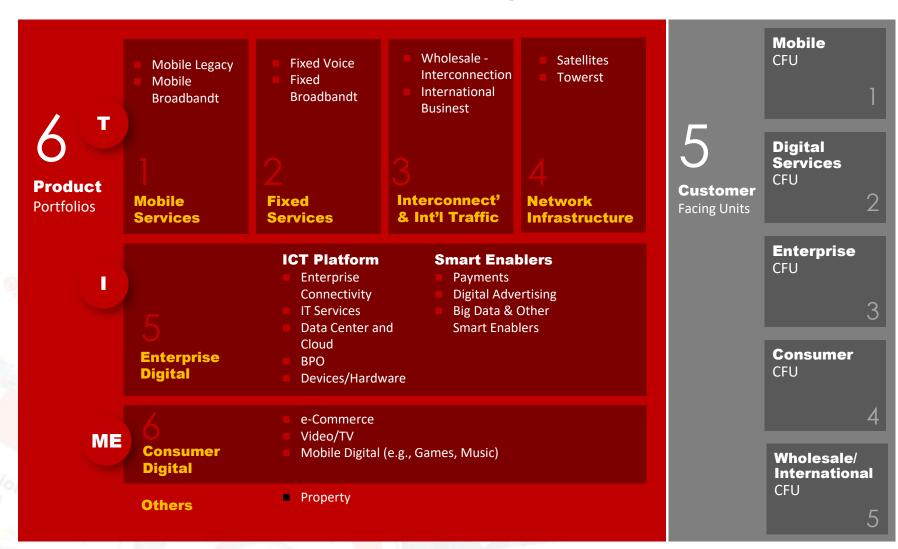




Telkom Group Portfolios



6 product portfolios with 5 Customer Facing Units (CFU)



Share Ownership



Government 52.6%

Public 47.4%

Treasury Stock2.6 Bn shares

Total Shares

100,799,996,400 shares

Market Capitalization

Rp358 Tn (USD27.2 Bn)*

Telkom Indonesia is listed at Indonesia Stock Exchange (*Bloomberg: TLKM IJ*) and New York Stock Exchange (*TLK US*)





*as of April 29, 2016



TELKOM in Brief

1Q16 Operational & Financial Results

Company Guidance 2016



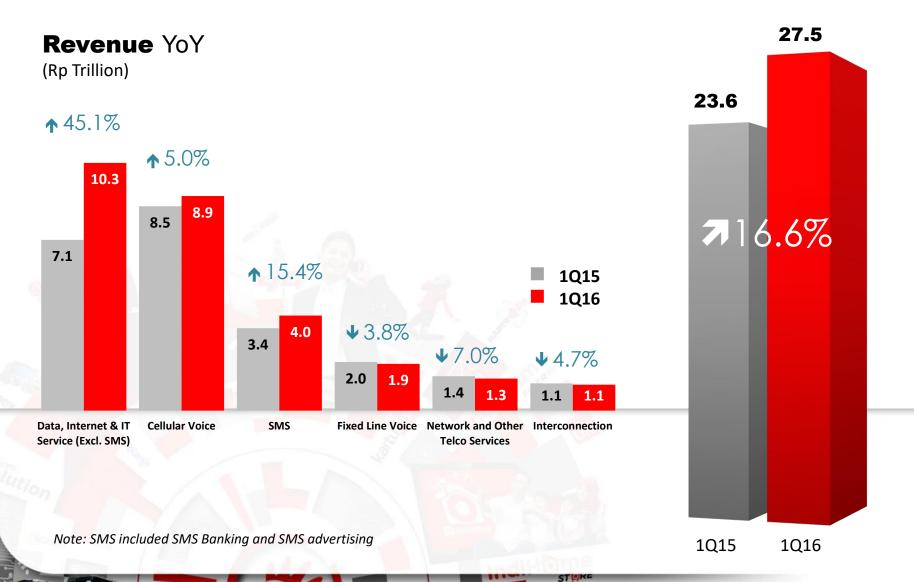
1Q16 Performance Highlights



- TLKM recorded a remarkable results in 1Q16. Triple-double-digit growth in **Revenue, EBITDA**, and **Net Income** of **16.6%**, **18.8%**, and **20.3%** YoY respectively.
- Healthy profitability with EBITDA Margin of 53.2% and Net Income Margin of 16.7%
- Data, Internet, & IT Service (exclude SMS) remained the biggest contributor with 37.4% of revenue, increased 45.1% YoY.
- **Telkomsel** built **over 7,000** new BTSs during 1Q16.
- Around **90%** of new BTSs are 3G/4G BTS to enhance mobile broadband experience.

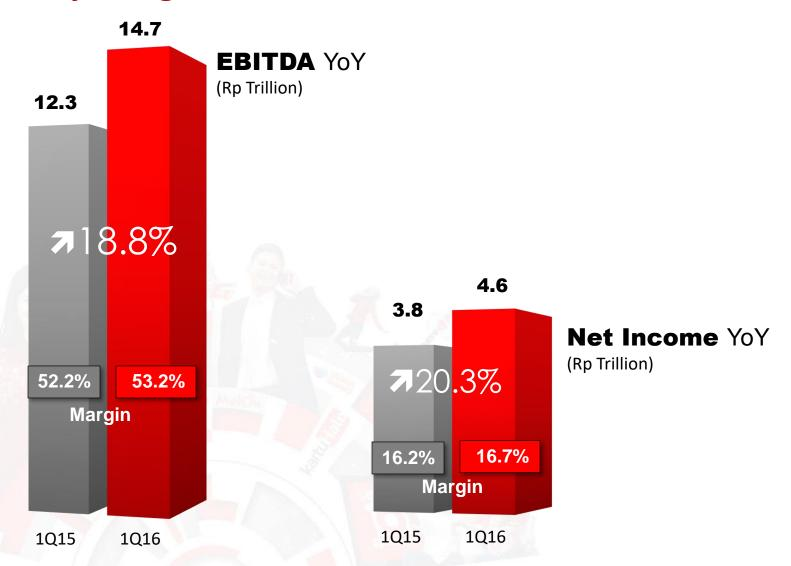
Strong Revenue Growth, Driven by Data Business





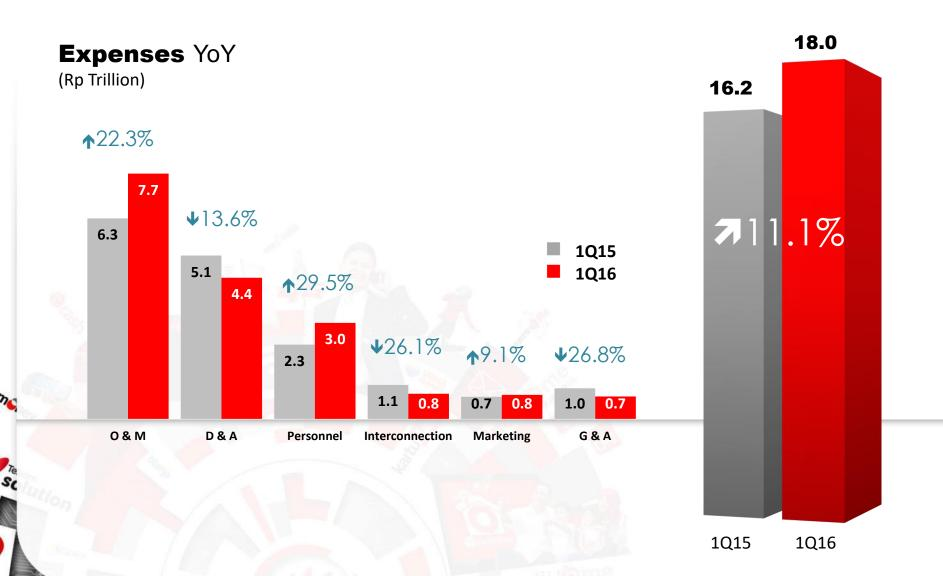
Strong EBITDA & Net Income Growth with Healthy Margins





Increased Operating Expenses in line with Infrastructure Development





Excellent Operational Results



Telkomsel Operational

- Total customers: 153.6 mn, increased 8.6% YoY.
- 3G/4G-capable device users: 64.5 mn (+47.5%).
- Mobile data payload jumped 89.6% YoY to 169,845 TB.
- 3.1 mn customers changed to USIM to enjoy 4G LTE.
- Added 7,223 new BTS in 1Q16, 90% are 3G/4G BTS.





TELKOM Operational

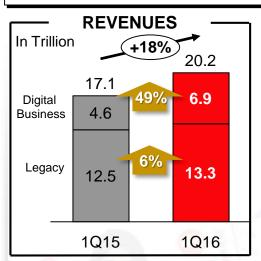
- IndiHome subs reached 1.35 Million in 1Q16
- Fixed broadband users (incl. non-IndiHome) increased 20.7 % YoY to 4.2 million

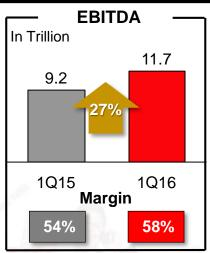
Telkomsel: Sustained Strong Performance

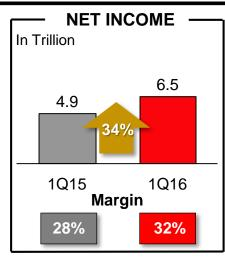


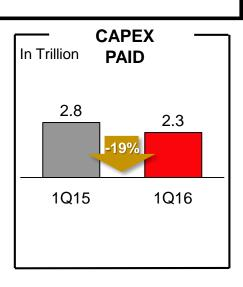
Another triple double-digit growth in Revenues, EBITDA and Net Income

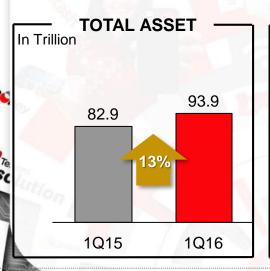
YEAR-ON-YEAR ACHIEVEMENT

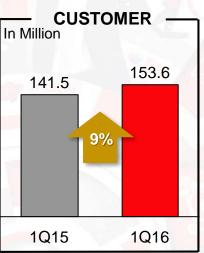


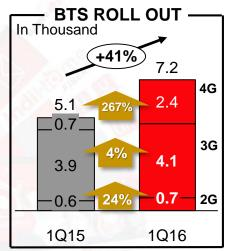


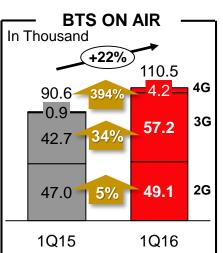








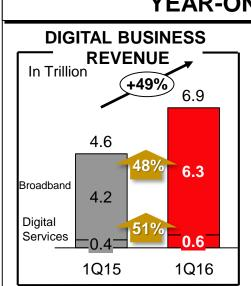


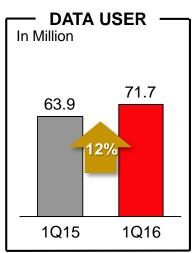


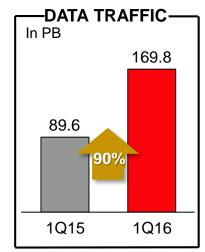
Telkomsel: Continued to Focus on Digital Business

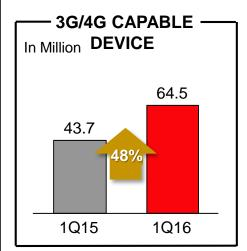


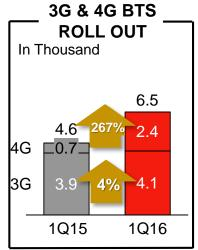
Engine of growth with increased contribution that already accounted 34% of Total Revenues YEAR-ON-YEAR ACHIEVEMENT

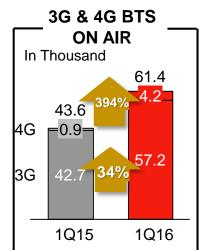












Broadband:





Telkomsel Flash

BlackBerry

Digital Services:

- Digital Lifestyle
- Digital Advertising
- Digital Payment & Mobile Banking
- M2M

















Progress in 1Q16



Access

True Broadband Access

- **10 Mn** fiber-based homes passed
- **1.35 Mn** IndiHome 3P customers

Ring

Nationwide Broadband Backbone 82,200 km nationwide fiber-based backbone network

TELKOM's Satellite

- To launch TELKOM-3 satellite
- To prepare TELKOM-4 satellite.

TELKOM-3

4Q-2016



TELKOM-4 2Q-2018

AGMS keypoints:

- Dividend:
 - 60% pay out (50% Regular + 10% Special).
 - Recording date May 4, 2016.
 - Payment date May 26, 2016.
- New CFO Mr Harry M. Zen replacing Mr Heri Sunaryadi

International Business

 Acquisition of GTA Teleguam still under evaluation of US Authorities



TELKOM in Brief

1Q16 Operational & Financial Results

Company Guidance 2016



2016 Guidance



Revenue Growth To grow better than market rate in FY16 by continued effort in growing digital business

EBITDA & Net Income Margins

To slightly decline in line with continued broadband infrastructure development both in mobile and fixed line businesses

CAPEX

22% to 25% of revenue with focus on broadband infrastructure

- 60% 65% for mobile-related business
- +/- 25% for fixed broadband-related business
- The balance for other businesses

M&A Aspiration

To Enhance and increase digital business. Guidelines: 80% is digital / new wave portion of inorganic programs.

	Drive Digital Home	Smart
Telkomsel	Main Programs Indonesia Digital Network	International Expansion

& Enterprise

Leading Mobile Digital Business

International
Business Growth



Thank You

PT Telkom Indonesia (Persero) Tbk

May 2016

